

CLASS OF 2022 AT A GLANCE

×







non-U.S. citizens

6.3% dual citizens/ permanent residents

ACADEMICS



ACADEMIC AREAS OF INTEREST

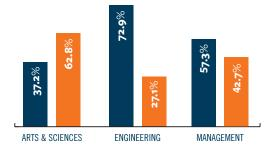
	APPLIED	ADMITTED	ENROLLED
Arts & Humanities	691	328	81
Engineering	2,887	872	188
Physical & Natural Sciences	2,363	897	216
Management	1,586	403	157
Social Sciences	1,604	514	182
Undecided	1,013	338	160
TOTAL	10,144	3,352	984

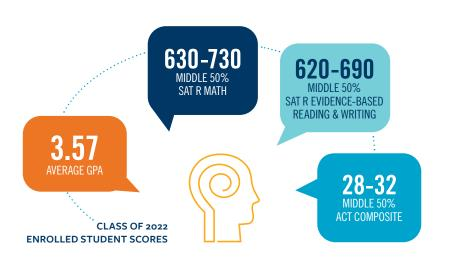


Data as of 07/03/18.



52.7% 47.3% MALE FEMALE







AN ACTIVE COMMUNITY



X



OF STUDENTS PARTICIPATE In community service or volunteer work



STUDENT-RUN ORGANIZATIONS 200+





13 men's 4 women'

WINNER PATRIOT LEAGUE PRESIDENTS' CUP **18 OF THE LAST 27 YEARS**



STUDENT-ATHLETES

MEMBER OF THE DIVISION I PATRIOT LEAGUE

10 INTRAMURAL SPORTS

91% of students live on campus

First-year students can join one of nine themed Residential Colleges.

Learn more about campus life at bucknell.edu/ResidentialLiving.